

Fleet Model



Dry Weight: 1045 Lbs. Roof/Wall Framing: Aluminum

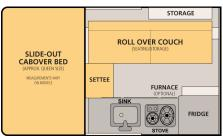
Adult Sleeping: 3-4 Floor Length: 80"

Height Down (including vent): 54" (Most Trucks) Exterior Material: Aluminum

Extended Interior Height: 6'4" Body Width: 75"

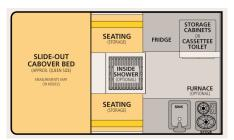
Roof Length: 128" Fresh Water Capacity: 20 Gallons

Cabover Bed: 76" L x 72" W



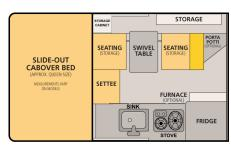
Roll Over Couch

Cabover Bed: 76" L x 72" W



Front Dinette

Cabover Bed: 76" L x 72" W



Side Dinette

Four Wheel Campers

www.fourwheelcampers.com



Fleet Model Features & Options



Please see price sheet for all available options

Standard Features

Queen Sized Extended Cabover Bed w/ Mattress	Roll Over Couch Seating w/ Portable Table
Formica Counter Tops	2-way Refrigerator/Freezer - 65 Liters
20 Gallon Fresh Water Tank	Flush Mount Kitchen Sink w/ Electric Water Pump
Flush Mount 2 Burner Propane Stove	2x 10 lb. Propane Tanks
Powered Roof Vent Fan Over Kitchen	LED Interior Lights & Porch Light
Large Radius Sliding Passenger Side Window Safety Exit	Privacy Curtains
Lithium Battery (135ah)	Modern 12v Power System w/ Truck Charging
Lithium Battery (135ah) 120v Electrical Shore Power System w/ 30 amp Converter	Modern 12v Power System w/ Truck Charging 12v USB Outlets and Accessory Plug
• • • • • • • • • • • • • • • • • • • •	,
120v Electrical Shore Power System w/ 30 amp Converter	12v USB Outlets and Accessory Plug
120v Electrical Shore Power System w/ 30 amp Converter Pre-wired for Solar	12v USB Outlets and Accessory Plug All Aluminum "Flex-Frame"



Mid Size Camper Models

		•		
		Swift	Fleet	
Options	Truck Bed Size: Base Price:	5ft \$26,625	6ft \$26,625	Price
	Be sure to check out Model Sheets for a list of	Standard optio	ns!	
Floor Plan				
Side Dinette w/ Swivel Tabl	e	n/a	0	\$1,125
Front Dinette w/ Swivel Table		n/a	Ο	\$2,250
Interior Color				
Silver Spur Interior		0	0	\$850
Fabric				
Fabric Upgraded		0	0	\$425
Power				
Batteries - Dual Lithium Bat	teries (270 Ah)	0	0	\$1,295
*Redarc Manager 30 Syster	ns Only Available in FD Floor Plans			
Batteries - Dual Lithium Batteries w/ Redarc Manager 30 & Rogue		0	0	\$5,995
Solar Panel -130 Watt Portable Panel		0	0	\$595
Solar Panel - 160W Roof Mo	ounted Panel (2x 80 Panels) *2 fans only	0	n/a	\$1,095
Solar Panel - 250W Roof Mo	ounted Panel (2x 125 Panels)	0	0	\$1,695
Solar Panel - 500W Roof Mo	ounted Panel (4x 125 Panels)	0	Ο	\$3,295
Solar Panel - 250W Roof Mo	ounted Panel for Manager 30 (2x 125 Panels)	0	0	\$1,495
Solar Panel - 500W Roof Mo	ounted Panel for Manager 30 (4x 125 Panels)	0	0	\$3,095
Appliances				
Roof Lift - Internal Roof Lift	Actuator	0	0	\$825
Refrigerator/Freezer - 2-Way 85 Liter *Fleet Front Dinette Only		n/a	0	\$525
Furnace - Truma Furnace		0	0	\$1,100
Truma Water Heater w/ Out	side Shower	0	0	\$1,225
Truma Water Heater w/ Out	side & Inside Shower *Front Dinette Only	n/a	0	\$2,045
Truma Water Heater w/ Out	side Shower, Toilet *Front Dinette Only	n/a	0	\$2,725
Truma Water Heater w/ Out Only	side & Inside Shower, Toilet *Front Dinette	n/a	0	\$4,100
Built In Cassette Toilet * Fro	nt Dinette Only	n/a	0	\$1,500
Fan - Additional Powered R	oof Fan	0	0	\$395
Air Conditioning - Roof Mo	unted AC Unit 12v	0	0	\$4,995
*Must have Dual Lithium Ba	tteries			



Mid Size Camper Models

		Swift	Fleet					
Options	Truck Bed Size: Base Price:	5ft \$26,625	6ft \$26,625	Price				
	Be sure to check out Model Sheets for a list of Standard options!							
Internal Options								
Thermal - Quilted Thermal Pack Upper Only		О	0	\$975				
Thermal - Quilted Thermal Pack W/ Lower Window Coverings		0	0	\$1,275				
Kits - Carpet Kit		О	0	\$250				
Portable Toilet - CleanWaste Toilet w/ Waste Bags		Ο	0	\$135				
Portable Toilet - Porta Potti		Ο	0	\$160				
External Options								
Jacks - Mechanical Camper	Jacks (4)	Ο	Ο	\$950				
Jacks - Camper Jack Extension Plates (2)		0	0	\$75				
Roof Rack - Yakima "Tracks Only" Installed on Roof		Ο	Ο	\$525				
Roof Rack - Yakima JetStream Roof Rack - Complete System		0	0	\$1,450				
Roof Rack - Yakima Ski & Ka	yak Mounts Available	Ο	0					
Awning - 8' Side Awning w/ Light		0	0	\$1,875				
Awning - Bat 270 Degree A	wning w/ Light	Ο	0	\$2,695				
Lights - Rear Flood Lights - LED		0	0	\$350				
Lights - Exterior LED Lighting		Ο	0	\$350				
Wall Steps - Rear Wall Steps		Ο	0	\$350				
Entry Steps - Plastic Portable	e Steps	O	0	\$60				
Entry Steps - Lightweight Al	uminum Hitch Receiver Step	0	0	\$275				
Kits - External Propane Port	- Low Pressure	0	0	\$225				
Kits - Axe & Shovel Expediti	on Kit	0	0	\$500				
Kits - Shower Enclosure		0	0	\$450				
Kits - Ready To Go Anywher	e Package	0	0	\$295				
Board Rack - Single Surf Board Rack		0	0	\$550				
Installation								
Camera - Simple		0	0	\$525				
Camera - Complex		Ο	0	\$750				
Install - Standard Installation w/ Wiring		Required	Required	\$795				
Install - Composite Truck Bed Installation w/Wiring		0	0	\$995				
Install - External Tie Down w/ Wiring (Typically for Swifts)		Ο	0	\$1,895				